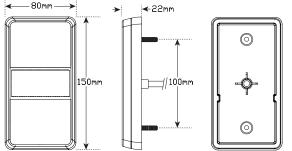
H155 Series Small Vehicle/Trailer

- Budget Trailer Lamps
- Inbuilt Red Reflector
- IP67 Dust & Water Proof
- 5 Year Warranty

Function	Stop/Tail/Indicator/Reflector							
Size	150mm x 80mm x 24mm							
Voltage	12 Volt Only							
LED Qty	14							
Cable	40cm with Plug							
Draw	Stop	Tail		Ind				
@13.8V	0.13A	0.04A		0.12A				
Approvals	Functi	on	Cat	tegory	CRN			
ADR	Stop/Tail		49/00		44016			
ADR	Indicator		6/00 2a		44015			
ADR	Reflector		47/00		38102			







 Part Number

 H155
 - Single Box

 H155/50
 - Single Box x 50

Fitting Instructions

Surface mount onto flat surface vertically with Indicator at top using bolts in back of lamp, run wire and plug through 10mm hole in fixing surface. Please refer to ADR 13/00 for mounting instructions.



autolamos

All enquiries P: (03) 9466 7075 E: led@ledtech.com.au, www.ledautolamps.com

All efforts are made to ensure all information is correct and up to date, it can be subject to change without notice. All measurements are in millimeters (mm) and are not to scale. © All LED Technologies designs are registered throughout the world. - Current as of 01/08/2018 ADR Approved 100% Water Proof

5 Year Warranty

H155 Series Lamp and Cable Kit

- Trailers Up to 6 Metres
- Includes Plugin Licence Plate Lamp
- Inbuilt Red Reflectors
- IP67 Dust & Water Proof

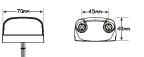
Function	Stop/Tail/Ind/Licence/Reflector							
Size	150mm x 80mm x 24mm							
Voltage	12 Volt Only							
LED Qty	8							
Cable	40cm with Plug							
Draw	Stop	Таі	L	Ind				
@13.8V	0.13A	0.0	4A	0.12A				
Approvals	Functi	ion	Ар	proval	CRN			
ADR	Stop/Tail		49/00		44016			
ADR	Indicator		6/00 2a		44015			
ADR	Reflector		47/00		38102			
ECE	Licence		L-E9-00.1222					

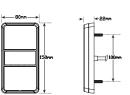


H155BARLP2/6B - Twin Bulk Kit



Part No. H155BARLP2/6 - Twin Blister Kit





Kits Include: 1 x LHS Lamp with 6m of Cable, 1 x RHS Lamp with 6m of Cable and plug for Licence Plate Lamp, 1 x Plugin Licence Plate Lamp.

Fitting Instructions

Surface mount onto flat surface vertically with Indicator at top using bolts in back of lamp, run wire and plug through 10mm hole in fixing surface. Please refer to ADR 13/00 for mounting instructions.

ADR Approved



All enquiries P: (03) 9466 7075 E: led@ledtech.com.au, www.ledautolamps.com

All efforts are made to ensure all information is correct and up to date, it can be subject to change without notice. All measurements are in millimeters (mm) and are not to scale. © All LED Technologies designs are registered throughout the world. - Current as of 01/08/2018